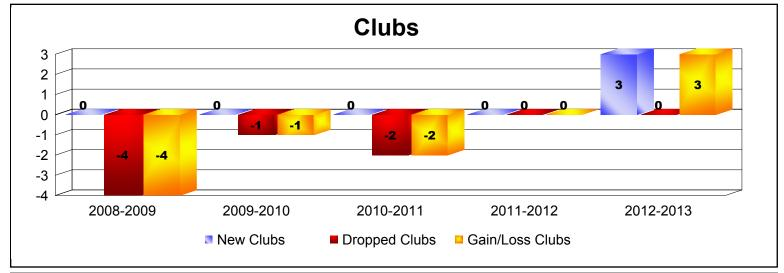
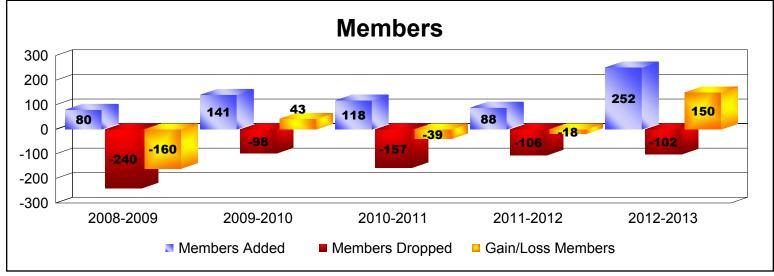
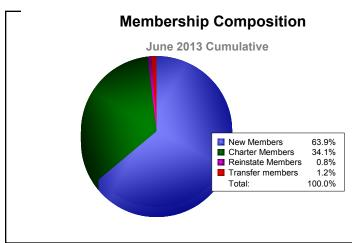
District 43 E

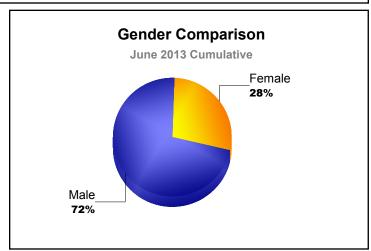
As of June 2013 Cumulative

Year	New Clubs	Dropped Clubs	Gain/ Loss Clubs	New Members	Charter Members	Reinstate Members	Transfer Members	Total Member Added	Total Members Dropped	Gain/ Loss Members
2008-2009	0	-4	-4	68	1	2	9	80	-240	-160
2009-2010	0	-1	-1	127	0	12	2	141	-98	43
2010-2011	0	-2	-2	106	0	7	5	118	-157	-39
2011-2012	0	0	0	79	0	4	5	88	-106	-18
2012-2013	3	0	3	161	86	2	3	252	-102	150
Average	1	-1	-1	108	17	5	5	136	-141	-5









MBR0065 Page 1 of 1 9/12/2013 11:21:00AM